

Znshine Standard Common Standard **Guaranteed Power** 100% 90% 12 15 25 Years Please check the valid version of Limited Product Warranty which is officially released by ZNSHINE PV-TECH Co., Ltd.

ZXM8-TP110 Series

12BB HALF-CELL Monocrystalline PERC PV Module

535-555W

21.24%

0.55%

POWER RANGE

MAXIMUM EFFICIENCY

YEARLY DEGRADATION



12 YEARS PRODUCT WARRANTY













IEC 61215/IEC 61730/IEC 61701/IEC 62716/UL6 1730

ISO 14001: Environmental Management System

ISO 9001: Quality Management System

ISO45001: Occupational Health and Safety Management System

*As there are different certification requirements in different markets.please contact your local znshine sales representative for the specific certificates applicable to the products in the region in which the products are to be used.

KEY FEATURES



Excellent Cells Efficiency

MBB technology reduce the distance between busbars and finger grid line which is benefit to power increase.



Better Weak Illumination Response

More power output in weak light condition, such as haze, cloudy, and early morning.



Anti PID

Ensured PID resistance through the quality control of cell manufacturing process and raw materials.



Adapt To Harsh Outdoor Environment

Resistant to harsh environments such as salt, ammonia. sand, high temperature and high humidity environment.



TIER 1

Global, Tier 1 bankable brand, with independently certified advanced automated manufacturing.

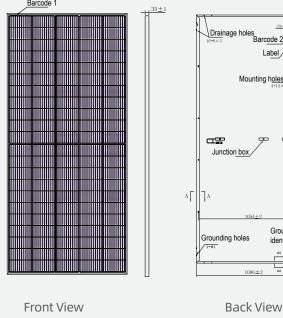


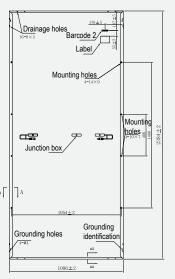
Excellent Quality Managerment System

Warranted reliability and stringent quality assurances well beyond certified requirements.



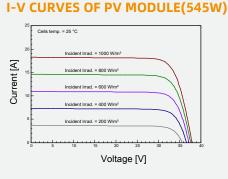
DIMENSIONS OF PV MODULE(mm)



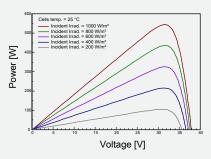








P-V CURVES OF PV MODULE(545W)



ELECTRICAL CHARACTERISTICS | STC*

Nominal Power Watt Pmax(W)*	535	540	545	550	555
Power Output Tolerance Pmax(%)	0~+3	0~+3	0~+3	0~+3	0~+3
Maximum Power Voltage Vmp(V)	31.00	31.20	31.40	31.60	31.80
Maximum Power Current Imp(A)	17.26	17.31	17.36	17.41	17.46
Open Circuit Voltage Voc(V)	37.50	37.70	37.90	38.10	38.30
Short Circuit Current Isc(A)	18.16	18.21	18.26	18.31	18.36
Module Efficiency (%)	20.48	20.67	20.86	21.05	21.24

*The data above is for reference only and the actual data is in accordance with the pratical testing

402.20

29.10

13.80

35.20

14.66

*STC (Standard Test Condition): Irradiance 1000W/m2, Module Temperature 25°C, AM 1.5

Maximum Power Pmax(Wp)

Maximum Power Voltage Vmpp(V)

Maximum Power Current Impp(A)

Open Circuit Voltage Voc(V)

Short Circuit Current Isc(A)

MECHANICAL DATA

Solar cells	Mono PERC			
Cells orientation	110 (5×22)			
Module dimension	2384×1096×35 mm (With Frame)			
Weight	28±1 kg			
Glass	3.2mm, High Transmission, AR Coated Tempered Glass			
Junction box	IP 68, 3 diodes			
Cables	4 mm ² ,350 mm (With Connectors)			
Connectors*	MC4-compatible			
*Please refer to regional datasheet for specified connector				

29.50

13.88

35.60

14.74

29.30

13.84

35.40

14.70

406.0 409.70 413.50 417.30

29.70

13.93

35.80

14.78

13.97

36.00

14.82

TEMPERATURE RATINGS*

WORKING	CONDITI	ONS

NMOT	43℃ ±2℃	Maximum system voltage	1500 V DC
Temperature coefficient of Pmax	-0.35%/℃	Operating temperature	-40℃~+85℃
Temperature coefficient of Voc	-0.29%/℃	Maximum series fuse	30 A
Temperature coefficient of Isc	0.05%/℃	Front Side Maximum Static Loading	Up to 5400 Pa
		Rear Side Maximum Static Loading	Up to 2400 Pa

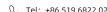
PACKAGING CONFIGURATION *

ELECTRICAL CHARACTERISTICS | NMOT

Piece/Box 31 Piece/Container(40'HQ) 620 Remark: Electrical data in this catalog do not refer to a single module and they are not part of the offer.

They only serve for comparison among different module type.

Caution: Please be kindly advised that PV modules should be handled and installed by qualified people who have professional skills and please carefully read the safety and installation instructions before using our PV modules.



^{*}Remark: customized frame color and cable length available upon request

^{*}Measuring tolerance: ±3%

^{*}NMOT:Irradiance 800W/m²,Ambient Temperature 20°C,AM 1.5,Wind Speed 1m/s

^{*}Do not connect Fuse in Combiner Box with two or more strings in parallel connection

^{**}Customized packaging is available upon request.